







FinePix S2Pro





THE NEW PROFESSIONAL CHOICE IN DIGITAL PERFORMANCE AND VERSATILITY


The challenge: to design a digital SLR capable of meeting the rapidly rising expectations of today's professional photographers – and then surpassing them. The answer: the Fujifilm FinePix S2 Pro. Built upon the enviable legacy of its predecessor, the FinePix S1 Pro, Fujifilm's new flagship digital SLR further raises the bar for image quality and resolution, color fidelity, and all-around performance. The result is a professional tool that will expand your horizons, whether in the studio or on location, and a powerful solution for the working photographer who demands the state of the art in quality and versatility.




FinePix S2Pro

- Newly developed 23.0 × 15.5mm Super CCD ensures unsurpassed image quality.
- 6.17 million effective pixels yield ultrahigh-quality images of 4256 × 2848 (12.1 million) recording pixels.
- SLR design with Nikon F-mount accepts a full range of Nikkor lenses.
- Dual IEEE 1394 (FireWire) and USB 1.1 interfaces allow convenient data transfer.
- Uncompressed CCD-RAW and TIFF-RGB, and compressed JPEG file formats are user selectable.
- Dual Media Slots accept both SmartMedia™ and Microdrive™.
- Sensitivities equivalent to ISO 100, 160, 200, 400, 800 and 1600 allow optimum image quality in all situations.
- Shutter speeds are selectable from 1/4000 to 30 seconds.
- High-speed five-area AF system delivers quick, accurate focus.
- 1.8-inch low-temperature polysilicon TFT LCD monitor provides 100% frame coverage.
- **Continuous Shooting mode** captures up to 7 frames at a speed of 2 frames per second for all file formats.
- Convenient **Voice Memo function** is available at all times.

At the heart of the FinePix S2 Pro: The 3rd-Generation Super CCD The FinePix S2






exceptional imaging performance to Fujifilm's newly developed 23.0 × 15.5mm 3rd-Generation Super CCD sensor. With 6.17 million effective pixels delivering an unprecedented 4256×2848 (12.1 million) recording pixels, the FinePix S2 Pro offers twice

Pro owes its

the image size of its predecessor FinePix S1 Pro and far more recording pixels than any other SLR digital camera available today*.

As important as it is, this two-fold improvement in definition is only part of the story. The 3rd-Generation Super CCD's new sensor technology, together with a state-of-the-art image-processing algorithm LSI, reduces noise in both the luminance and chroma information in captured images. Apart from notably cleaner images, this makes possible an expanded range of ISO sensitivities for maximum shooting versatility. The same technology, in combination with the new CCD-RAW file format (12 bits each for R, G and B), also extends tonal range and improves color balance. Skin tones particularly benefit, and surface textures take on a tactile, three-dimensional reality. In short, the image quality of the FinePix S2 Pro at last truly rivals that of film-based photography.



Fujifilm's Super CCD represents a comprehensive approach to improved imaging performance, not only by capturing higher resolutions but also by enhancing each of the other various factors that comprise image quality.

What makes this new sensor technology unique are octagonal-shaped photodiodes in an interwoven array that maximizes the size and light-gathering ability of each pixel. This configuration boosts sensitivity, improves S/N ratio and greatly increases dynamic range, producing digital images with richer, true-to-life colors and sparking clarity. The interwoven pixel arrangement also makes possible the increase of resolution in both vertical and horizontal directions, for dramatically greater overall definition.

PR()GRESS



High-speed responsiveness

Thanks to Fujifilm technology, superior image quality no longer means slower operation. Combining a highly efficient RISC CPU with a newly developed LSI ASIC (application specific integrated circuit) featuring an advanced image-processing algorithm, the FinePix S2 Pro processes even the largest image files with remarkable speed, and the on-board ASIC buffer memory keeps up with even rapid-fire shooting. High-speed continuous shooting is available even when recording at the largest file sizes, allowing 2 frames per second up to a total of 7 frames.

Image quality options

The FinePix S2 Pro can record images at four resolutions: 4256×2848 , 3024×2016 , 2304×1536 and 1440×960 pixels. At each resolution users have a choice of three file formats: CCD-RAW, TIFF-RGB and JPEG.

For the first time in a FinePix digital camera, the FinePix S2 Pro supports the CCD-RAW file format. This 12-bit "lossless" image file format effectively stores images exactly as they come from the CCD array before processing by camera's internal algorithms. Bundled conversion software converts the CCD-RAW data to 8-bit TIFF-RGB files, and an optional "Hyper Utility Software" can process the CCD-RAW data to full 16-bit TIFF-RGB files without any loss of the original tonality.

Dual interface convenience



The FinePix S2 Pro is equipped with both high-speed IEEE 1394 (FireWire) and widely available USB 1.1 interfaces. The FireWire port in particular makes possible extremely rapid transfer of

large amounts of image data. In addition to downloading images, the IEEE 1394 interface even allows you to control camera settings and shoot remotely from your PC by using the optional software.

Dual media slots



The FinePix S2 Pro is equipped with dual media slots for SmartMedia[™] and Microdrive[™] cards, letting you concentrate on the shooting without worrying about storage space. You

can even insert different types of media in each slot and then select which one you want to use to store each image as you shoot.

Highly accurate, high-speed five-area autofocus



The FinePix S2 Pro incorporates five area AF sensors covering a wide area along both the horizontal and the vertical axes. This generous autofocus coverage is ideal for fast, creative composition. Alternatively the photographer can designate any of the five sensors as primary sensor, allowing highly effective action and sequence photography.

The FinePix S2 Pro provides three AF modes and two AF area modes. You can choose from high-speed, accurate Single Servo AF (AF-S) and Continuous Servo AF (AF-C) modes, or fully mechanical Manual focus (M) mode. The two AF area modes provide tailor-made focusing for virtually any situation.

- Dynamic AF Mode: With the AF-C mode selected, you can choose the focus area that best suits your composition with the Dynamic AF Mode. If the subject moves out of the selected focus area, Dynamic AF instantly shifts the focus to another of the five areas making this mode ideal for action photos. In the AF-S mode, the camera automatically selects the Dynamic AF Mode with Closest Subject Priority that enables the camera to identify and focus on the closest subject.
- Single Area AF Mode: This mode allows you to designate any one of the five focus areas as the primary area for focusing. It works particularly well for shooting portraits, landscapes and other stationary subjects.

Highly-accurate intelligent white balance

Photographers have their own ways of seeing. That's why the FinePix S2 Pro gives you the controls you need to produce exactly the image qualities you want. The 9-position white balance control ensures exemplary color balance even in the most difficult lighting situations. Color saturation, tone and sharpness settings are freely adjustable, letting you implement any visual idea as creatively as you wish.





Fine mode, Manual exposure mode, 4256 × 2848 pixels, 1/20 sec., F22, ISO 100 equivalent Photo by Nacása & Partners Inc.

The right choice for any light

Truly intelligent metering

The FinePix S2 Pro gives you a choice of three TTL exposure metering modes, together designed to handle virtually any lighting situation.

• Matrix Metering/3D Matrix Metering provides



intelligent metering even in the trickiest lighting. In addition to reading scene brightness, the system analyses the overall "atmosphere" of the frame by comparing the

exposure information to its scene-condition database, including brightness, contrast, subject-to-camera distance and the selected focus area. The 10-segment 3D Matrix Metering is activated when using D or G type Nikkor lenses. The result: automatic exposure control that is astonishingly accurate.

- Center-weighted Metering concentrates the sensing area on the center of the viewfinder. This traditional metering mode is useful for shooting portraits and other center-dominant subjects.
- Spot Metering gives you true pinpoint precision, ideal whenever you need exact exposure for a particular part of the scene.

Versatile exposure control

With four modes for controlling aperture and shutter speed, the FinePix S2 Pro offers complete exposure versatility, no matter what your style of shooting.

• Multi Programmed AE mode (P): Works with any of the FinePix S2 Pro's metering modes, including 3D Matrix Metering, to provide the quickest and simplest exposure control option. Flexible Program lets you shift aperture and shutter speed in tandem, always maintaining the correct exposure value.

• Shutter-Priority AE mode (S): Allows you to select any shutter speed between 1/4000 and 30 seconds. The FinePix S2 Pro then automatically sets the correct aperture to match. This mode makes it easy to stop action in its tracks or blur movement for creative effect.

• Aperture-Priority AE mode (A): Ideal for times when your first concern is controlling depth of field. Choose any aperture you want, and the camera automatically selects the correct shutter speed.

• Manual exposure mode (M): Lets you freely set both the shutter speed and aperture.

Wide shutter speed and ISO equivalency

With a range of shutter speeds from 1/4000 to 30 seconds and user-selectable ISO equivalents of

100/160/200/400/800/1600, the FinePix S2 Pro is ready for virtually any light conditions, whether in the studio or on location.

Additional exposure features

- Exposure Compensation: Adjustable from -2 to
- +2 EV in 1/3-step increments
- Auto Exposure Bracketing: Automatically captures three consecutive shots in 1/3, 2/3 or 1 EV increments over and under the set exposure
- Auto Exposure Lock: Holds the metered exposure value as long as required
- Multiple Exposure: Allows you to superimpose as many images as you like on the same frame

High-resolution LCD monitor



perature polysilicon TFT-LCD monitor on the back panel of the FinePix S2 Pro delivers crisp, clear images of 130,000 pixels. Coverage is 100% of

The 1.8-inch low tem-

the frame, as is the viewfinder. The LCD monitor can be used to display and check images as soon as you shoot them, and a playback zoom function allows enlargement of any image for detailed inspection.

The camera also has a convenient backlit dot matrix LCD display, enabling photographers to check or change a variety of camera settings quickly.

Start Up





Preview

Playback

Accurate histogram display



The LCD monitor can be used to display a histogram of any image you take, graphically showing brightness or RGB color distribution among pix-

els. This feature is particularly convenient for on-the-spot confirmation of exposure, from highlights to shadows, as well as color range, both of which can be difficult to evaluate using an LCD monitor alone.

TIFF mode, Manual exposure mode, 4256 × 2848 pixels, 1/30 sec., F16, ISO 200 equivalent Photo by Shigenori Hayashi

FinePix Fujifilm

Convenient voice memo capability

The FinePix S2 Pro includes a handy Voice Memo function that enables you to record spoken notes onto images. Recordings of approx. 30 seconds of audio for each frame can be attached to any image file in the WAV format.

Video output

use

Jo

ease

and

convenience

for

Advanced features

An audio/video port on the FinePix S2 Pro allows easy connection to any TV for display and inspection of your images.

Nikon F-Mount lens compatibility



Nikkor lenses have won unanimous acclaim from professional photographers worldwide. The Nikon F-mount in the FinePix S2 Pro now offers digital photographers access to this same renowned line of optics. The camera

accepts all AF Nikkor lenses* (including AF-D, AF-G and latest AF-S type professional optics) and most manual AI and AI-S Nikkor lenses.

* Please note that not all lenses may offer all functions. See compatibility table at the right.

Full TTL flash capabilities



So that you'll never be without the benefits of flash photography, the FinePix S2 Pro includes a manually operated built-in popup flash (guide number 12). Flash features

include slow-sync, red-eye reduction, forced flash and various other options. The camera is also equipped with an hot shoe for a clip-on flash, as well as a synchro terminal for controlling one or more external flashes. The maximum TTL sync shutter speed is 1/125 second.

Extended battery life



Engineered for low power consumption, the FinePix S2 Pro is capable of taking up to approx. 420 shots* on a single set of four AA alkaline batteries.

* Under Fujfifilm's testing conditions (1GB Microdirve, flash used half of the testing time)



>R()(;RFSS

SPECIFICATIONS

DIGITAL CAME	RA FinePix	S2 PR	O					
Type of camera	Interchangeable-lens SLR-type digital camera							
Lens mount	Nikon F mount (with AF coupling, AF contacts)							
Number of effective pixels*	6.17 million p	oixels						
CCD sensor	23.0 × 15.5mm Super CCD in an interwoven pattern							
	Number of total pixels: 6.49 million pixels							
Number of recorded pixels	s 4256 × 2848 pixels (12.1 million)/3024 × 2016 pixels							
	2304 × 1536 pixels/1440 × 960 pixels							
Sensitivity	Equivalent to ISO 100/160/200/400/800/1600							
Storage media	Slot No.1: SmartMedia TM (2MB to 128MB/3.3V)							
	Slot No.2: Microdrive [™] (Some CompactFlash cards may not work property of the CompactFlash Cards may not work property (Exif Ver. 1.0 to 2.2**) DPOF-compatible							
File format								
	TIFF-RGB (8				DPOF			
Number of images	Mode	16MB	32MB	64MB	128MB	1GB Microdrive		
$(4256 \times 2848 \text{ pixels})$	TIFF-RGB	0	0	1	3	29		
	CCD-Raw	1 3	2	13	9	80 220		
	JPEG (FINE) JPEG (NORMAL)	6	6	28	26 56	469		
Chaoting mades			13	20	30	409		
Shooting modes	Single frame Continuous sl		nnrov 2 fr	ames/sec	un to 7 fra	mec		
	Preview mode		рргол. 2 п	anics/sec.	up to / IIa	incs		
	Multiple expo							
Exposure modes	P: Auto-Multi		(Flexible	program p	ossible)			
P ****	S: Shutter-pri			r8 r				
	A: Aperture-priority Auto							
	M: Manual							
White balance	Auto/Fine/Sh	ade (fine v	weather)/In	ncandescei	nt light/3 m	nodes for		
	Fluorescent li							
LCD monitor	1.8-inch, Low-temperature polysilicon TFT (approx. 117,600 pixels)							
Playback function	1) 1 frame, 2) Thumbnails in 4 segments, 3) Thumbnails in 9 segments,							
	4) Playback zoom, 5) Histogram indication, 6) Standard chart							
Usable lenses	AF Nikkor other than D type: All functions except 3D Matrix Metering possible							
	Non-CPU:Usable in Manual exposure mode (exposure meter cannot be used) IX-Nikkor: Cannot be used							
Picture angle	Approx. 1.5 X focal length in 35mm[135] format equivalent							
View finder	Fixed eye-level pentaprism, built-in diopter adjustment (-1.8m ⁻¹ to +0.8m ⁻¹)							
Frame coverage	Approx. 93% vertical and approx. 95% horizontal							
Focusing screen	Fixed Clear Matte screen II with focus brackets and on-demand							
r ocusing sereen	Grid Lines di		711 11 WILLI	ocus oruci	xets und on	Germana		
Viewfinder			ing system	n. AE lock.	Shutter spe	eed. Aperture.		
information	Focus indications, Metering system, AE lock, Shutter speed, Apertu Exposure mode, Electronic analog exposure display/exposure							
	compensation							
	exposure com	pensation	value, Rea	dy-light, M	Iultiple exp	osure, Focus		
	area, Flash exposure compensation, Five sets of focus brackets (are							
	Spot metering area Center-Weighted metering, On-Demand Grid Lines							
	able to display							
Lens servo	Single Servo AF (S), Continuous Servo AF, Manual focus (M) Focus Tracking automatically activated in subject's status in Single							
					ubject's sta	tus in Single		
A 4 6	Servo AF (S)		uous Servo	AF(C)				
Auto focus	TTL phase detection Detection range: EV -1 to EV 19 (ISO 100 equivalent, at norm							
		ge: Ev -1	10 EV 19	(150 100)	equivaient,	at normal		
Focus area	One of five focus areas can be selected							
AF Area mode	Single Area A		can be ser	ccicu				
Ar Area mode	Dynamic AF		AF Mode	with Clos	est Subject	Priority is		
	available)	(1) y namic	711 IVIOUE	WILLI C108	est subject	1 Hority is		

Focus lock	Focus is locked by pressing AE/AF Lock button or lightly pressing shutter release button in Single Servo AF					
Metering system	TTL full-aperture exposure metering system Three metering systems selectable (limitations with lens used) • 3D Matrix Metering • Center-Weighted Metering • Spot Metering					
Metering rage	3D Matrix Metering: EV 0 – 21 Center-Weighted Metering: EV 0 – 21 Spot Metering: EV 3 – 21					
Exposure compensation	±3 EV range, in 1/2 steps					
Auto exposure lock	Detected exposure value locked by pressing AE/AF lock button					
Shutter	Electronically controlled vertical-travel focal-plane shutter					
Shutter speed	30 to 1/4000 sec. Bulb					
Built-in flash	Guide No.12 (ISO 100 • m), flash coverage: 28mm or longer lens					
Flash sync mode	Front-curtain sync (normal sync), Red-eye reduction, Red-eye reduction with Slow sync, Slow sync, Rear curtain sync					
Ready light	Lights up when flash fully charged with built in flash Blinks for 3 sec. for full output warning.					
Accessory shoe	Standard ISO-type with hot-shoe contact (Sync contact, Ready-light contact, TTL auto flash contact, Monitor contact, GND), Safety lock provided					
Self timer	20 sec., 10 sec., 5 sec., 2 sec.					
LCD panel	Shutter speed/Exposure, Compensation value, Aperture.					
(top panel) Display	Exposure compensation, Flash exposure compensation, Auto exposure bracketing, Bracketing bar graphs, Custom flexible program, Flash sync mode, AF area mode, Focus area, Battery power					
Video output	NTSC (USA/Canada model) or PAL (European model)					
Interface	USB for data storage, IEEE1394 for data storage and shooting					
Audio recording	Voice memo mode					
Sync contact	X-contact: flash synchronization up to 1/125 sec.					
Power source	4 × AA type batteries: Alkaline, Ni-MH batteries can be used. (Manganese batteries cannot be used.) or AC power adapter for image-handling system 2 × 3V Lithium batteries: CR123A or DL123A					
Dimension	$141.5 \text{ (W)} \times 131.0 \text{ (H)} \times 79.5 \text{ (D)} \text{ mm/5.6 (W)} \times 5.2 \text{ (H)} \times 3.1 \text{ (D)} \text{ in.}$					
Weight	Approx. 760g/27 oz. (without batteries and lens)					
Included accessories	CD-ROM: USB Driver, FinePixViewer, RAW File Converter LE, Photoshop Elements USB cable, IEEE1394 cable, Video cable, Shoulder strap, Body cap, Eye piece cap, LCD cover, 4× AA alkaline batteries, 2× CR123A Lithium batteries, Owner's manual, Software Installation manual					
Optional accessories	Hyper-Utility Software HS-\$2: USB Driver, FinePixViewer, RAW File Converter EX (Raw File Converter EX software processes CCD-RAW data to full 16-bit TIFF-RGB files without any loss of original tonality and provides a variety of adjustable image control and compensation parameters for data conversion.), Camera Shooting Software, FinePix \$2 Pro Shooting Driver AC power adapter AC-\$VH/\$VHS SmartMedia TM Cards (MG-4S, MG-8S, MG-16SW, MG-32SW, MG-64SW, MG-128SW) Floppy Disk Adapter FD-A2 PC Card Adapter PC-AD3 Image Memory Card Reader DM-R1 (IEEE1394 interface) Image Memory Card Reader SM-R2 (USB interface)					

Lens Compatibility Chart (Types of CPU lenses and other usable lenses/accessories)

Mode		Focus mode		Exposure mode		Metering system			
L	ens/accessories	Autofocus	Manual with electronic rangefinder	Manual	Any mode other than M	М	3D 10- segment	10- segment	Centre- Weighted, Spot ¹
U Nikkor ²	D-type AF Nikkor ³ , G-type AF Nikkor, AF-S, AF-I Nikkor	~	~	~	~	V	V	_	~
	PC Micro-Nikkor 85 mm f/2.8D ⁴	_	✓ 5	~	_	>	٧	_	~
	AF-I Teleconverter ⁶	✓ ⁷	✓ ⁷	~	~	~	~	_	~
CP	Non-D/G-type AF Nikkor (except AF Nikkor for F3AF)	~	~	~	~	٧	_	~	~
	AI-P Nikkor	_	✓ 8	~	~	~	_	~	~
Non-CPU Nikkår	AI-S or AI type Nikkor, Series-E, AI-modified Nikkor	_	✓ 8	~	_	✓ 10	_	_	_
	Medical-Nikkor 120 mm f/4	_	~	~	_	✓ 11	_	_	_
	Reflex-Nikkor	_	_	~	_	✓ 10	_	_	_
	PC-Nikkor	_	✓ 5	~	_	✓ 10	_	_	_
	AI-S or AI type Teleconverters	_	✓ 7	~	_	✓ 10	_	_	_
	Bellows Focusing Attachment PB-6 ¹²	_	✓ ⁷	~		✓ 10	_		_
	Auto Extension Rings (PK-11A, PK-12, PK-13 and PN-11)		✓ ⁷	~		✓ 10		_	_

* Number of effective pixels: The number of pixels on the image sensor which receive input light through the optical lens, and which are effectively reflected in the final output data of the still image.

** Exif 2.2 is a newly revised digital camera file format that contains a variety of shooting information for optimal printing.

Specifications are subject to change without notice.

✓ Compatible — Incompatible

- 1 Spot Metering area can be shifted with focus area selector with CPU Nikkor lens.
- 2 IX-Nikkor lenses cannot be attached.
- 3 This camera is compatible with the Vibration Reduction function of the VR Nikkor lens.
- 4 The camera's exposure metering and flash control system do not work properly when shifting and/or tilting the lens, or when using an aperture other than the maximum aperture.
- 5 Without shifting and/or tilting the lens.
- 6 Compatible with AF-S and AF-I Nikkor except AF-S 17-35 mm f/2.8D IF-ED and AF-S 28-70 mm f/2.8D IF-ED.
- 7 With maximum effective aperture of f/5.6 or faster.
- 8 With maximum aperture of f/5.6 or faster.
- 9 Some lenses/accessories cannot be attached. 10 With exposure mode set to Manual. The exposure meter cannot be used.
- 11 With exposure mode set to Manual and shutter speed set to 1/125 sec. or slower but the exposure meter cannot be used.
- 12 Attach the PB-6 vertically (PB-6 can be set to horizontal position after attaching).

 AS-15 must be attached in combination with Medical-Nikkor 200 mm f/5.6 for the lens to fire flash.

 Reprocopy Outfit PF-4 can be attached in combination with Camera Holder PA-4.

 Note: Please refer to the web site (http://home.fujifilm.com) for more details of "Lens Compatibility"

All trademarks are the property of their respective holders.

For more information on the full range of Fujifilm digital products, please visit our Website: http://home.fujifilm.com

